## **Labor Market Report - Allegheny County**

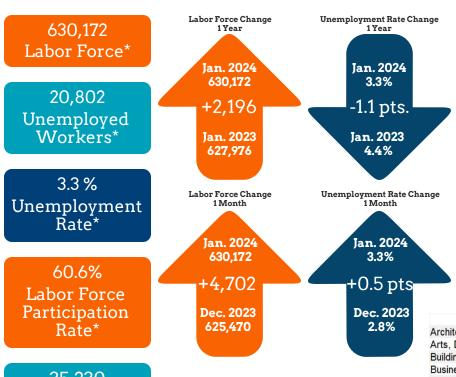
## January 2024











Occupation Advertisements (January 2024) Healthcare Practitioners and Technical 1,881 Management Sales 1,805 Office and Administrative Support 1,22 Computer and Mathematical 1,20 **Business and Financial Operations** 1.009 Healthcare Support 92 Food Preparation and Serving Installation, Maintenance, and Repair Transportation and Material Moving

The occupation group with the most active new job advertisements in Jan. 2024 was Healthcare Practitioners and Technical Occupations.

Common job titles for this occupation group include Registered Nurse, Licensed Practical and Licensed Vocational Nurse and Health Technologists and Technicians.

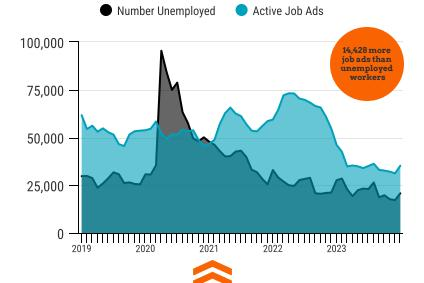
•				
Occupation (Jan. 2024)	Mo	M Change	YoY	Change
Architecture and Engineering		19.7%		-17.69
Arts, Design, Entertainment, Sports, and Media		30.3%		2.89
Building and Grounds Cleaning and Maintenance		55.2%		-11.89
Business and Financial Operations		15.3%		-27.09
Community and Social Service		28.9%		6.99
Computer and Mathematical		24.5%		-26.59
Construction and Extraction		-1.3%		-10.39
Educational Instruction and Library		-9.2%		-29.49
Farming, Fishing, and Forestry		-20.0%		71.49
Food Preparation and Serving Related		5.9%		-7.49
Healthcare Practitioners and Technical		47.3%		70.99
Healthcare Support		13.0%		-4.99
Installation, Maintenance, and Repair		11.1%		33.59
Legal		66.7%		-19.19
Life, Physical, and Social Science		30.5%		-26.79
Management		12.1%		-7.99
Military		0.0%		0.09
Office and Administrative Support		13.6%		-21.49
Personal Care and Service		3.2%		-9.69
Production		31.5%		-16.89
Protective Service		40.9%		11.19
Sales		21.5%		4.99
Transportation and Material Moving		15.4%		4.09
Total		22.5%		0.19

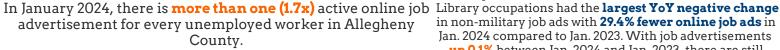
The above table shows percent decrease/increase in online job ads on a month over month/year over year basis. In Jan. 2024, there were 0.1% more online job advertisements in all occupations compared to Jan. 2023. Jan. 2024 had a 22.5% increase in online job ads compared to Dec. 2023. Educational Instruction and Library occupations had the largest YoY negative change in non-military job ads with 29.4% fewer online job ads in Jan. 2024 compared to Jan. 2023. With job advertisements up 0.1% between Jan. 2024 and Jan. 2023, there are still more job advertisements than unemployed workers in

Allegheny County.

35,230 Active Online Job Ads

\* preliminary and not seasonally adjusted





Labor market data sourced from  ${\bf U.S.}$  Bureau of Labor Statistics. Online job ad data sourced from  ${\bf Lightcast}$